

Marvelous Inc.

Stock Code: 7844

(First Section of Tokyo Stock Exchange)

Fiscal Year Ending March 31, 2015 Third Quarter

Results Briefing Materials

February 4, 2015

This document contains forward-looking statements which are based on information currently available to the Company and which may change as a result of numerous factors including the macroeconomic environment and industry trends relevant to the Company. Therefore, these forward-looking statements are made subject to certain risks and uncertainties which could cause results including actual business performance to differ materially from those presented.

Contents



- I. Fiscal Year Ending March 2015 Third Quarter Results Summary (Cumulative)
- II. Fiscal Year Ending March 2015 Business Forecast
- III. Segment Results

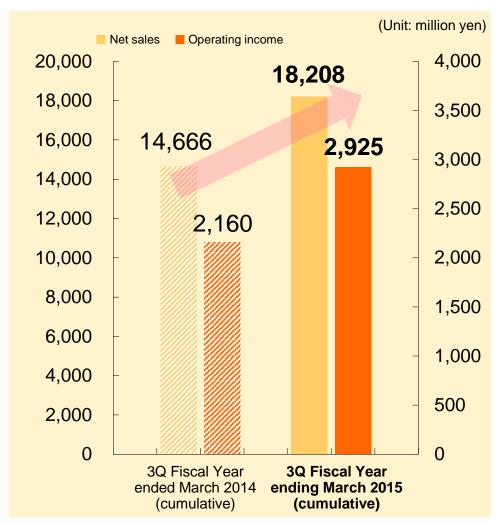


I. Fiscal Year Ending March 2015Third Quarter Results Summary (Cumulative)

I-1. Earnings Highlights



- Third quarter (cumulative) net sales up 24.2% and operating income up 35.4% from the year-earlier period
- Continuing strong contributions to overall earnings from expanding online game business driven by favorable performance of native apps



TOPICS

Good performance of major hit title continues.

Online RPG for Smartphones
"Logres of Swords and Sorcery:
Goddess of Ancient"
(Native app)

Service launched in December 2013



Over 5 million downloads (cumulative) (as of December 31, 2014)

I-2. Financial Highlights (P/L)



 Overall results driven by strong performance of the online game business with sales and earnings up from the year-earlier period

(Unit: million yen)

Not calco
Net sales
Cost of sales
SGA expenses
Operating income
Non-operating
income/losses
Ordinary income
Extraordinary
income/losses
Income taxes
Net income

3Q FY ended March 2014 (cumulative)						
Actual Profit ratio						
14,666						
7,410						
5,095						
2,160	14.7%					
71						
2,231	15.2%					
-62						
777						
1,392	9.5%					

3Q Fiscal Year ending March 2015 (cumulative)							
Actual	Profit ratio	YOY change (Amount)	YOY change (%)				
18,208		3,542	124%				
7,802		392	105%				
7,480		2,384	147%				
2,925	16.1%	765	135%				
186		115	_				
3,112	17.1%	880	139%				
-10		52	_				
1,226		449	158%				
1,875	10.3%	483	135%				

I-3. Financial Highlights (by Quarter)



- Steady growth in third-quarter sales compared with the year-earlier period
- Operating income also increased greatly compared with the year-earlier period

(Unit: million yen) 8,000 2,000 1,800 6,820 7,000 6,629 1,600 **,475** 6,000 5,664 5,435 1,400 5,175 5,080 4,887 4,758 5,000 1,200 4,410 4,239 4,000 1,000 849 845 826 795 793 3,016 800 3,000 655 610 614 515 600 2,000 400 278 1,000 200 0 0 1Q 1Q 2Q 3Q 4Q 1Q 2Q 3Q 4Q 2Q 3Q Fiscal Year ended March 2013 Fiscal Year ending Fiscal Year ended March 2014 March 2015

I-4. Financial Highlights (Segment Results)



		3Q FY ended March 2014 (cumulative)	3Q FY ending March 2015 (cur		cumulative)	
(Unit: million yen)		Actual	Actual	YOY change (Amount) (%)		
	Online Game Business	6,267	10,561	4,293	168%	
Not Colon	Consumer Game Business	5,424	4,492	-932	83%	
Net Sales	Audio & Visual Business	2,974	3,166	192	106%	
	Total	14,666	18,208	3,542	124%	
Segment Income	Online Game Business	408	2,411	2,003	591%	
	Consumer Game Business	1,812	497	-1314	27%	
	Audio & Visual Business	639	737	98	115%	
	Total	2,859	3,646	787	128%	
Adjustments & eliminations		-699	-721	-22	103%	
Operating Income Total		2,160	2,925	765 l	135%	

POINT

Online Game Business

- Robust earnings growth thanks to continuing strong performance of game apps
- Existing titles also keep up solid performance

Consumer Game Business

- Weak sales of package game software
- Languishing amusement business

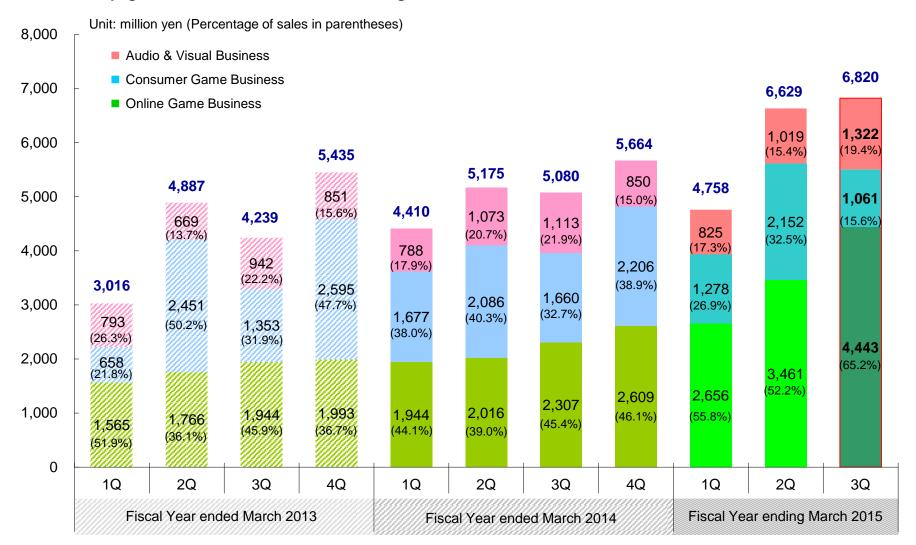
Audio & Visual Business

- Robust sales of tickets for stage performances
- Continued strong sales of DVD productions related to stage performances

I-5. Financial Highlights (Sales Breakdown by Quarter)



Steady growth in sales in the online game business



I-6. Balance Sheet Highlights



- Increase in current assets due to higher accounts receivable-trade in step with growing online sales
- Increase in noncurrent assets due to capitalization of "PUZZLE & DRAGONS Z Tamer Battle" consoles
- Increase in current liabilities due to accrued sales commissions payable in step with growing online sales

(Unit: million yen)

	End of March 2014
Current assets (total)	14,583
Noncurrent assets (total)	2,233
Total Assets	16,816
Current liabilities (total)	4,840
Noncurrent liabilities (total)	54
Total Liabilities	4,895
Net Assets (total)	11,921

Change
2,576
686
3,262
2,040
2
2,043
1,219



II. Fiscal Year Ending March 2015 Business Forecast

II-1. Fiscal Year Ending March 2015 Financial Results Projections

- In the online game business, "Disney Magic Castle Dream Island" was launched on December 15, 2014, under a license agreement with The Walt Disney Company (Japan) Ltd. From the time distribution started, it was accessed by an overwhelming number of customers in excess of server capacity, compelling a temporary suspension implemented from December 19, 2014. Improvements are currently being made with a view to resuming service. As a result, sales and earnings from this title have turned out lower than initially projected, and one-off expenses for improvement work will be incurred. On the other hand, performances of "Logres of Swords and Sorcery: Goddess of Ancient" have surpassed expectations and other existing titles have also been doing well, leading to an upward revision of the latest segment results projections.
- In the consumer game business, intense pressures have resulted at the segment level from a demand backlash after last year's repeat sales, weak sales of package game software, and depressed sales in the amusement console business due to intense competition. Although this situation is reflected already in the segment results projections provided in the first half results briefing materials, latest results projections were further revised down.
- The audio & visual business has been developing steadily in line with initial projections.
- Based on the above, despite ongoing concerns over weak conditions surrounding the consumer game business, with expectations for continuing favorable conditions in the online game business, at present the results projections for the full fiscal year remain intact.

Note: Results projections are based on information currently available and on certain assumptions considered to be reasonable. Actual results are subject to various factors and may differ from projections.

11

II-2. Fiscal Year Ending March 2015 Business Forecast



(Fiscal Year Ending March 2015)

	First Half	Second Half	Full Year		YOY change	
(Unit: million yen)	(Actual)	(Forecast)	(Forecast)	(Profit ratio)	(Amount)	(%)
Net sales	11,387	13,612	25,000	_	4,669	123.0%
Operating income	1,449	2,350	3,800	15.2%	793	126.4%
Ordinary income	1,514	2,275	3,790	15.2%	748	124.6%
Net income	934	1,339	2,274	9.1%	391	120.8%

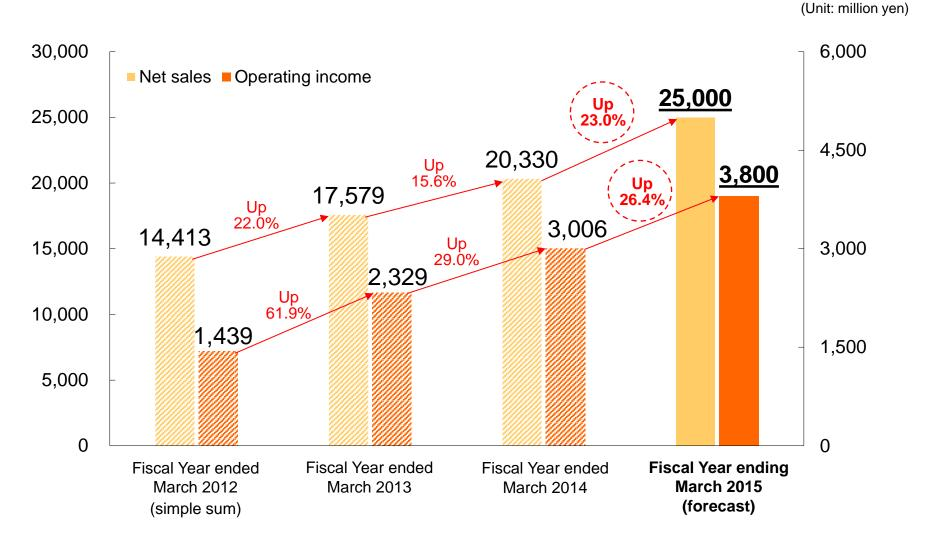
(Reference) Results for Fiscal Year ended March 2014

(Unit: million yen)	First Half (Actual)	Second Half (Actual)	Full Year (Actual)	(Profit ratio)	
Net sales	9,585	10,744	20,330	_	
Operating income	1,365	1,641	3,006	14.8%	
Ordinary income	1,385	1,656	3,041	15.0%	
Net income	860	1,021	1,882	9.3%	

II-3. Fiscal Year Ending March 2015 Business Forecast



- Expectations for three consecutive fiscal years of double-digit growth
- Expectations for sales and earnings growth in excess of 20%



II-4. Fiscal Year Ending March 2015 Segment Forecasts



Revision of segment forecast details

(Unit: million yen)

Fiscal Year ending March 2015 (forecast)				Fiscal Year ended March 2014 (actual)					
		1H	2H	Full Year		1H	2H	Full Year	
		(Actual)	(Projections)	(Revised projections)	(Previous projections)	(Difference)			
Net Sales	Online Game Business	6,117	8,882	15,000	14,000	1,000	3,960	4,917	8,877
	Consumer Game Business	3,430	2,369	5,800	6,800	-1,000	3,763	3,866	7,630
	Audio & Visual Business	1,844	2,355	4,200	4,200	0	1,861	1,963	3,825
Total		11,387	13,612	25,000	25,000	0	9,585	10,744	20,330
Segment Income	Online Game Business	1,117	2,232	3,350	3,030	320	218	524	742
	Consumer Game Business	411	168	580	900	-320	1,273	994	2,268
	Audio & Visual Business	425	494	920	920	0	350	571	921
	Total	1,954	2,895	4,850	4,850	0	1,842	2,089	3,932
Adjus	Adjustments & eliminations		-544	-1,050	-1,050	0	-477	-448	-925
Operating Income Total		1,449	2,350	3,800	3,800	0	1,365	1,641	3,006



III. Segment Results

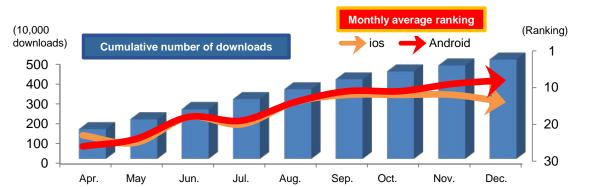


III-1-1. Key Topics

"Logres of Swords and Sorcery: Goddess of Ancient" - A huge hit!

Over 5 million downloads (cumulative) in December 2014

Sustained high sales ranking



Logres of Swords and Sorcery: Goddess of Ancient (Native app)

Service launched in December 2013



©Marvelous Inc. Aiming Inc.

Preparations for resuming "Disney Magic Castle Dream Island"

Currently all-out efforts are being made to resume service late in February. An unfailing system will be prepared in order to meet the expectations of everyone anxiously awaiting the re-launch. Efforts are continuing to make this re-launch, scheduled to take place sometime soon, a resounding success.

Additional information will be provided in a timely manner on the official "Disney Magic Castle Dream Island" website.

Disney Magic Castle Dream Island (Native app)



©Disney



III-1-2. Fiscal Year Ending March 2015 Progress Status

3Q Results

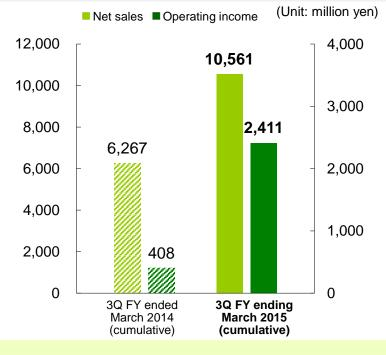
Net sales: Increased thanks to favorable performance

of game apps

Profits: Strong growth due to enhanced profitability

Title Performance

- Strong performance of "Logres of Swords and Sorcery:
 Goddess of Ancient" continues, driving overall performance
- Releases continuing with one PC browser game title and two smartphone game app titles
- Existing mobile browser games also doing well



(Title Rollouts)



Sangokushi PHX

(Sangokushi Phoenix)
(PC browser)

Service launched in November 2014



©Marvelous Inc.



NBA CLUTCH TIME

(Native app)

Service launched in November 2014



©2014 NBA Properties, Inc. All Rights Reserved. ©NBAE via Getty Images ©2014 Marvelous Inc.

NEW

Atsumete! Trump Collection

(Native app)

Service launched in December 2014



©Marvelous Inc.



III-1-3. Fiscal Year Ending March 2015 Further Action

TOPICS

- "NBA CLUTCH TIME" is now ready to be launched overseas starting with Taiwan, Hong Kong, and Macau
- "Kunio-kun No Nekketsu Dodgeball All Stars!!" is in full development
- Planning and development of new titles to continue centered on native apps

C2014 NBA Properties, Inc. All Rights Reserved. ©2014 Marvelous Inc.

⟨Title Rollouts⟩

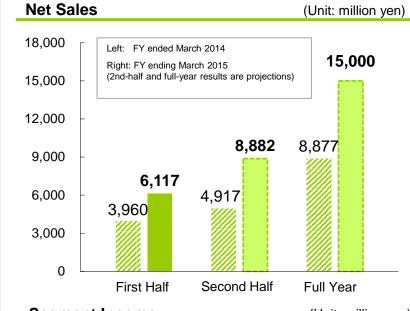
Kunio-kun No Nekketsu Dodgeball All Stars!! (Native app)

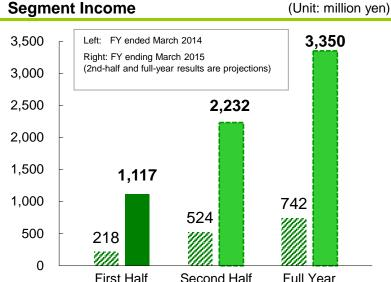
(In full development)





©Million Co.,Ltd / Marvelous Inc.





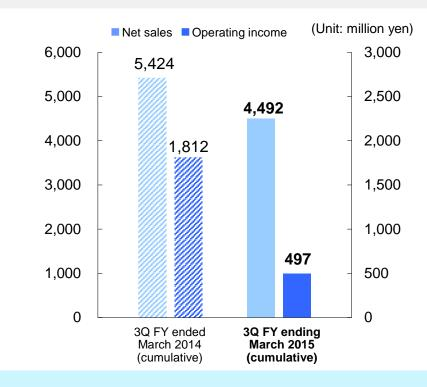


III-2-1. Fiscal Year Ending March 2015 Progress Status

3Q Results

Net sales/Profits: Declines in sales and earnings due to poor sales performance

- Title Performance
- Stagnating sales of newly created package software
- Lower sales and earnings at the amusement console business due to intense competition



(Title Rollouts)

KINKI NO MAGNA (3DS)

Released October 2, 2014



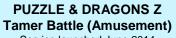
©2014 Marvelous Inc.

DEKAMORI SENRAN KAGURA (PS Vita Package Version)

Released November 27, 2014



©2014 Marvelous Inc



Service launched June 2014



© GungHo Online Entertainment, Inc. / Marvelous Inc.





III-2-2. Fiscal Year Ending March 2015 Further Action

TOPICS

- "SENRAN KAGURA ESTIVAL VERSUS" for PS4 and PS Vita to be released March 26
- Developing "POPOLOCROIS BOKUJO MONOGATARI" which combines the fascination of "BOKUJO MONOGATARI" and "POPOLOCROIS MONOGATARI" (Date of the sales launch to be decided; revenue recognition expected for the next fiscal year)

⟨Title Rollouts⟩

SENRAN KAGURA ESTIVAL VERSUS (PS4/PS Vita)

Scheduled for release March 26, 2015



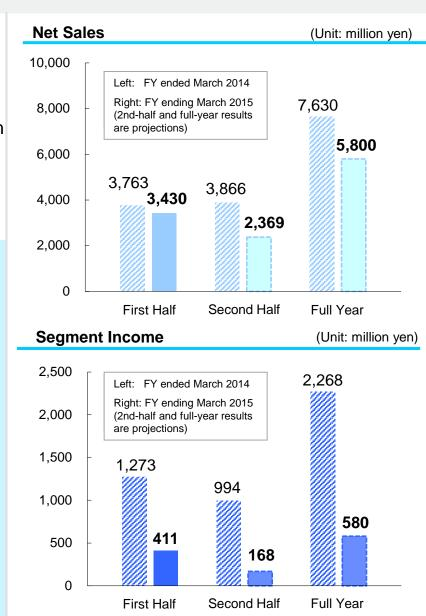
©2015 Marvelous Inc.

POPOLOCROIS BOKUJO MONOGATARI (3DS)

Release date to be determined



©Yohsuke Tamori ©Yoshifumi Hashimoto(Marvelous Inc.) ©2015 Marvelous Inc.





III-3-1. Fiscal Year Ending March 2015 Progress Status

3Q Results

Net sales: Anime package sales struggling but sales are up

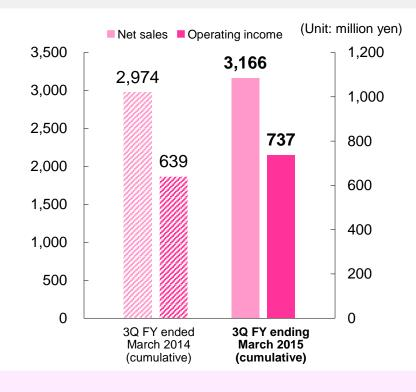
thanks to favorable sales of stage performances

Profits: Profit ratios improved with robust sales of DVD,

etc., related to stage performances

Title Performance

- Commercialization of package products for TV anime "Samurai Jam -Bakumatsu Rock-" and "Tokyo Ghoul"
- Stage performances centered on main titles continue to draw full house audiences
 - Strong sales of tickets for performances and related goods
- Sustained strong sales of DVD products related to stage performances



〈Title Rollouts〉

Tokyo Ghoul

Sales launch of the first volume on September 26, 2014



©Sui Ishida/Shueisha, Tokyo Ghoul Production Committee

Stage [Yowamushi Pedal]
Ep. HAKOGAKU
The beast on the road
Performances in October 2014



©Wataru Watanabe (Akitashoten) 2008 / Yowamushi Pedal GR Film Partners ©Wataru Watanabe (Akitashoten) 2008 / Marvelous, TOHO, DXL CREATION

MUSICAL THE PRINCE OF TENNIS Concert Dream Live 2014

Performances in November 2014 (Revenue recognition in 4Q)



©2009 TAKESHI KONOMI ©2014 NAS, THE PRINCE OF TENNIS II PROJECT ©1999 TAKESHI KONOMI / 2015 MUSICAL THE PRINCE OF TENNIS PROJECT

ULTRA MUSICAL Samurai Jam -Bakumatsu Rock-

Performances in December 2014 (Revenue recognition in 4Q)



© 2014 Marvelous Inc./BakumatsuRock Production Committee
© 2014 Marvelous Inc./ULTRA MUSICAL BakumatsuRock Production Committee



III-3-2. Fiscal Year Ending March 2015 Further Action

TOPICS

- Start broadcasting of TV anime "Tokyo Ghoul √A" and "Go! PRINCESS PRECURE"
- Successful stage performances of "MUSICAL THE PRINCE OF TENNIS" and "Stage [Yowamushi Pedal]" scheduled to continue

(Title Rollouts)

Tokyo Ghoul √**A** Broadcast started January 2015



©Sui Ishida/Shueisha.Tokyo Ghoul Production Committee

MUSICAL THE PRINCE OF TENNIS
3rd Season SEIGAKU vs FUDOMINE
Performances scheduled February to May 2015
(Revenue recognition in FY2016)



©2009 TAKESHI KONOMI ©2014 NAS, THE PRINCE OF TENNIS II PROJECT

Go! PRINCESS PRECUREBroadcast started February 2015



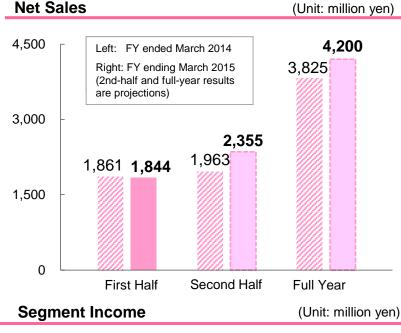
©Toei Animation. All Rights Reserved

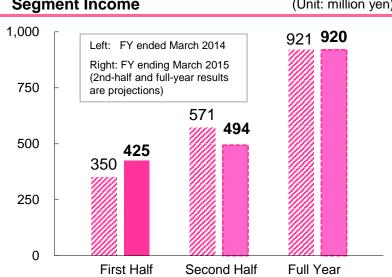
Stage [Yowamushi Pedal]
Ep. Inter High School The WINNER

Performances scheduled for March 2015



©Wataru Watanabe (Akitashoten) 2008 / Yowamushi Pedal GR Film Partners







Thank you for your attention.

<u>Inquiries</u>

Corporate Planning Department

TEL: +81-3-5769-7447

FAX: +81-3-5769-7448

URL:http://www.marv.jp

This document contains forward-looking statements which are based on information currently available to the Company and which may change as a result of numerous factors including the macroeconomic environment and industry trends relevant to the Company. Therefore, these forward-looking statements are made subject to certain risks and uncertainties which could cause results including actual business performance to differ materially from those presented.